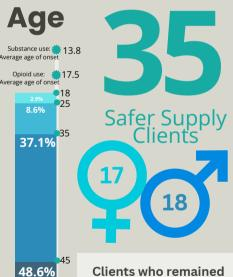
SAFER SUPPLY **PROGRAM EVALUATION**

CLIENT DEMOGRAPHICS



Clients who remained in the program for more than 6 months experienced decreased risk, increased basic needs, increased health, and increased connection.

Source: Sprakes, A., Rodericks-Schulwach, A., Murray, M., Kuhn, S. & Ambury, S. (2024). Safer supply program evaluation: A response to drug poisonings in Thunder Bay, Ontario. School of Social Work, Lakehead University.

130 Overdoses 3 months prior to SSP **Decreased Fentanyl Use** 10 Overdoses since SSP reduced of the criminal activity Reduction in who engaged in criminal activity to drug

No or missing

92% reduction in drug poisoning events

No overdose

14.3%

events before SSP

"We're people too, and we need this program; it's saving our lives." -WP

overdoses

since SSP

INCREASED BASIC NEEDS

Decrease

25.

5.7%

No longer using

No change or

comparative data



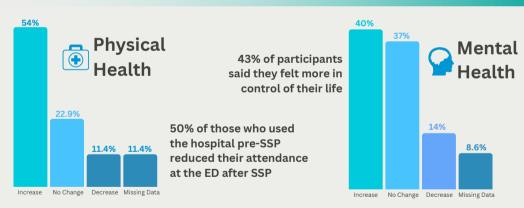
INCREASED HEALTH

DECREASED RISK

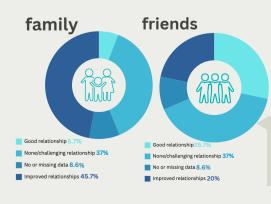
support their

substance use:

12%



INCREASED CONNECTION



reported feeling connected to the larger community, once involved in SSP

"It's saved my life. Got me back in touch with my famiy and friends and in good graces and I'm helping, and doing good things for my family. And not doing any crime. I don't know, things are going smoother. And then the if the program was, I don't know. Just hopefully. This program would stay." -Pete

